Writing fractions

Fill in the number of shaded parts and the fractions shaded. Then make up some of your own.

L

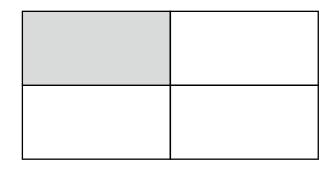
I whole shape divided into 4 equal parts.

There are 4 quarters.

Number of shaded parts: 1

Fraction shaded:

4



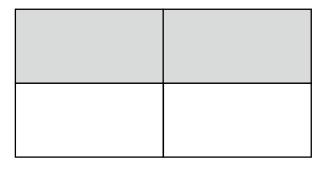
2.

I whole shape divided into 4 equal parts.

There are 4 quarters.

Number of shaded parts:____

Fraction shaded:



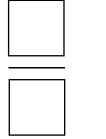
3.

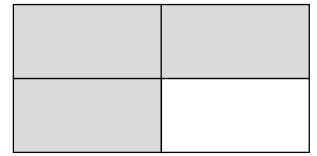
I whole shape divided into 4 equal parts.

There are 4 quarters.

Number of shaded parts:____

Fraction shaded:







I can make the link between pictures of quarters and the way I write the fractions

Fractions: Understanding and explaining

leinemann Active Maths First Level Exploring Number PPM © Pearson Education Limited 2010