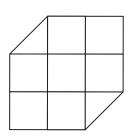
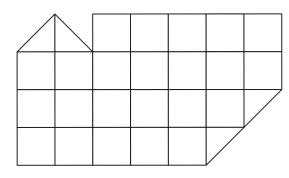
## **Half squares**

Write the area of each shape.

١.



2.

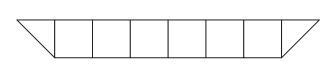


Heinemann Active Maths First Level PPM © Pearson Education Limited 2019

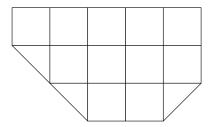
\_\_\_\_\_ squares

\_\_\_\_\_ squares

3.



4.



\_\_\_\_\_ squares

\_\_\_\_\_squares

Use the grid to draw three different shapes that each have an area of nine squares.

Remember that you can use half squares.

